IBKRWEBINARS.COM





May 3, 2023

Toggle AI

Can Al Predict the S&P 500 Ten Days Ahead?

Giuseppe Sette

President & Co-founder Toggle AI

Exchange and Industry Sponsored Webinars are presented by unaffiliated third parties. Interactive Brokers LLC is not responsible for the content of these presentations. You should review the contents of each presentation and make your own judgment as to whether the content is appropriate for you. Interactive Brokers LLC does not provide recommendations or advice. This presentation is not an advertisement or solicitation for new customers. It is intended only as an educational presentation.

IBKRWEBINARS.COM





Disclosure:

IB Global Investments LLC, a subsidiary of Interactive Broker Group Inc., the parent company of Interactive Brokers LLC, is a minority owner of Toggle AI.

Options involve risk and are not suitable for all investors. For information on the uses and risks of options, you can obtain a copy of the Options Clearing Corporation risk disclosure document titled <u>Characteristics and Risks of Standardized Options</u> by calling (312) 542-6901.

Futures are not suitable for all investors. The amount you may lose may be greater than your initial investment. Before trading futures, please read the <u>CFTC Risk Disclosure</u>. For a copy visit interactivebrokers.com.

There is a substantial risk of loss in foreign exchange trading. The settlement date of foreign exchange trades can vary due to time zone differences and bank holidays. When trading across foreign exchange markets, this may necessitate borrowing funds to settle foreign exchange trades. The interest rate on borrowed funds must be considered when computing the cost of trades across multiple markets.

The Order types available through Interactive Brokers LLC's Trader Workstation are designed to help you limit your loss and/or lock in a profit. Market conditions and other factors may affect execution. In general, orders guarantee a fill or guarantee a price, but not both. In extreme market conditions, an order may either be executed at a different price than anticipated or may not be filled in the marketplace.

There is a substantial risk of loss in trading futures and options. Past performance is not indicative of future results.

Any stock, options or futures symbols displayed are for illustrative purposes only and are not intended to portray recommendations.

•IRS Circular 230 Notice: These statements are provided for information purposes only, are not intended to constitute tax advice which may be relied upon to avoid penalties under any federal, state, local or other tax statutes or regulations, and do not resolve any tax issues in your favor.

Interactive Brokers LLC is a member of <u>NYSE FINRA SIPC</u>

May 3rd, 2023

TOGGLE AI

CONFIDENTIAL

TO GGLE

TURN ON INSIGHTS. TURN OFF NOISE

WINNER

MOST PROMISING NEW ENTRANT









NALIST

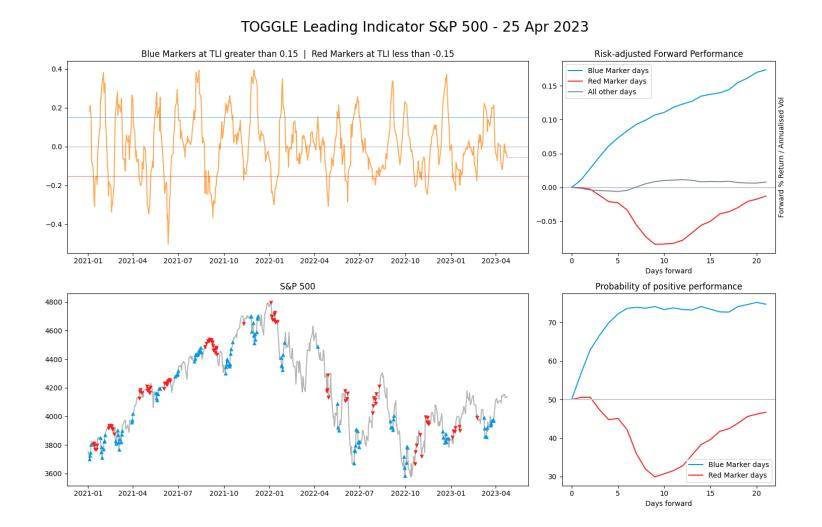


Today we'll showcase a methodology to aggregate AI insights into easy-to-read leading indicators

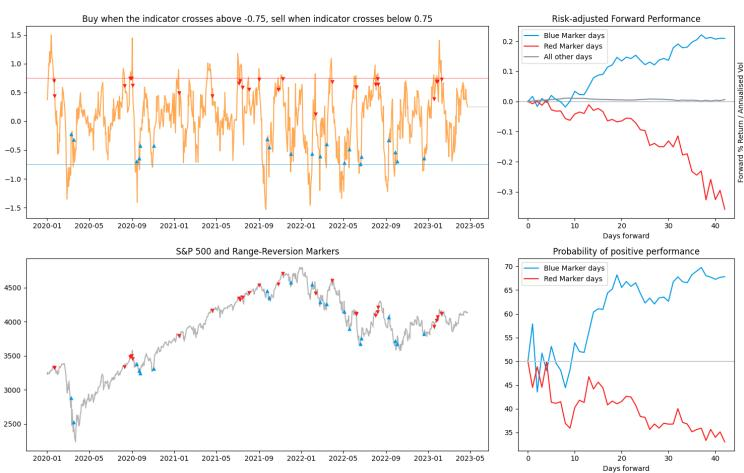
- 1. Introduction to TOGGLE
- 2. TOGGLE Market Leading Indicators

The TOGGLE Leading Indicator: bottom-up fundamentals and macro

0

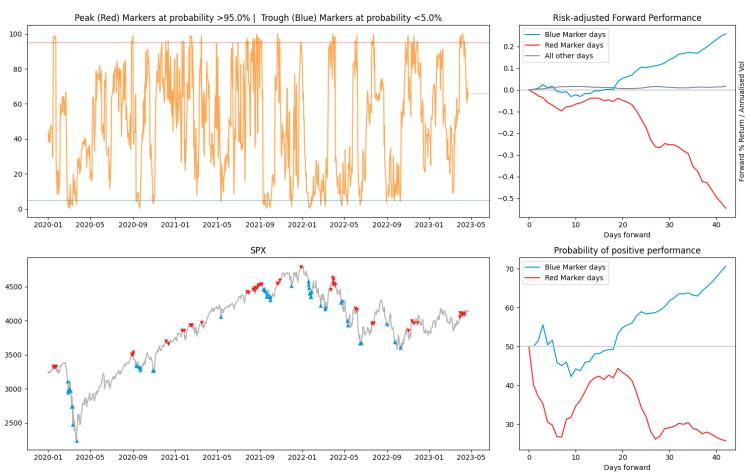


The Rangefinder Index: can SPX escape the range?



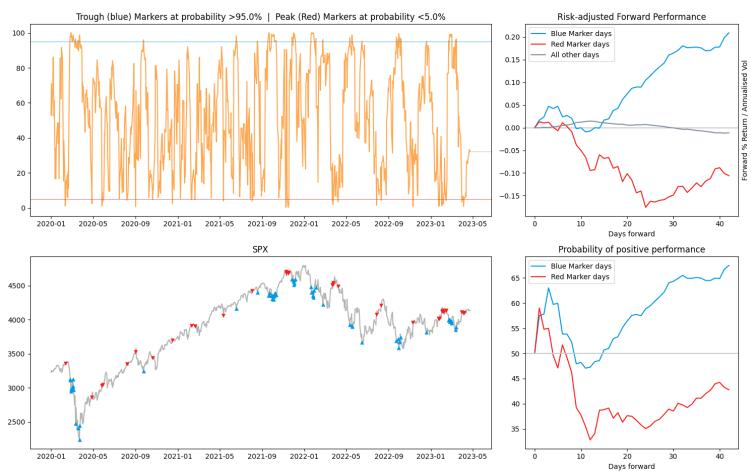
S&P 500 - TOGGLE RangeFinder Index - 25 Apr 2023

The Peak Leading Indicator: probability a peak is near



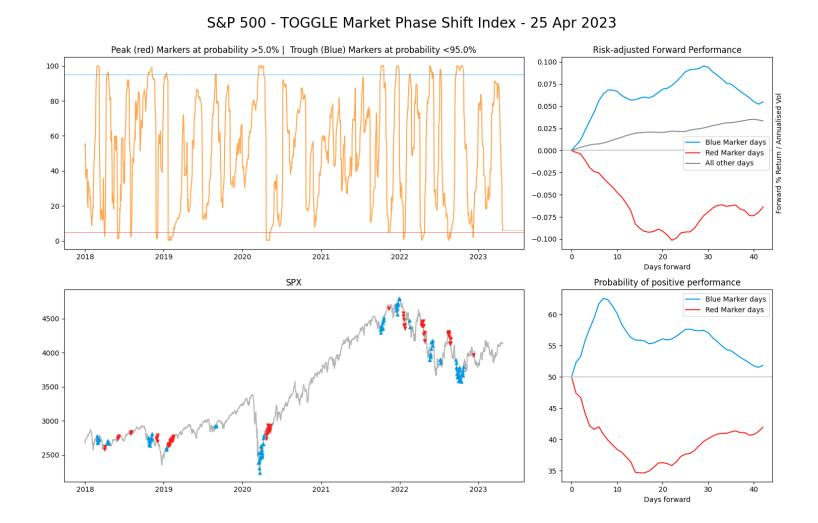
S&P 500 - TOGGLE Peak Index - 25 Apr 2023

The Trough Leading Indicator: probability a trough is near



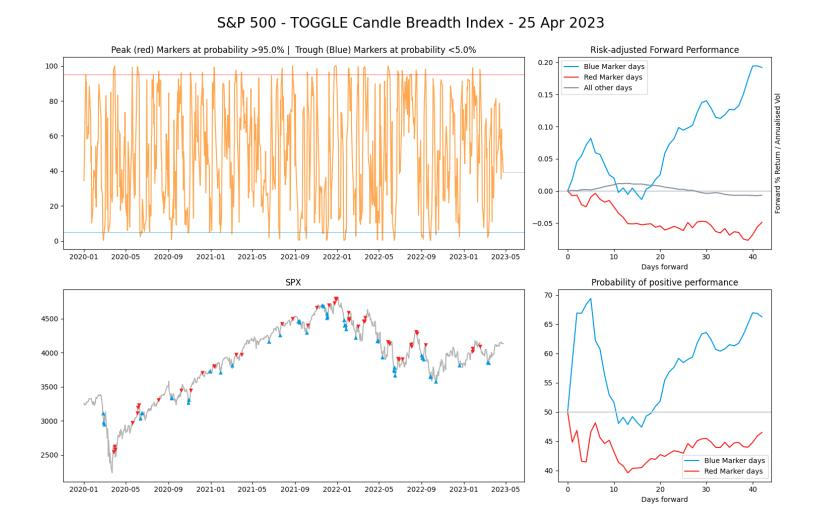
S&P 500 - TOGGLE Trough Index - 25 Apr 2023

The Market Phase Shift Indicator: are markets ready to change gear?

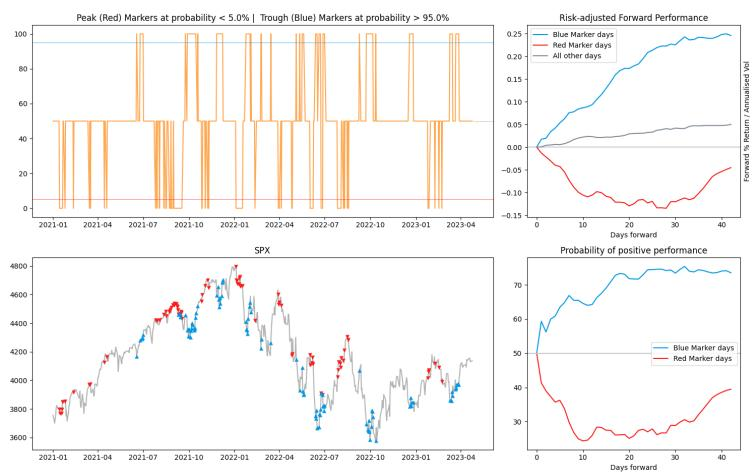


0

The Candle Breadth Indicator: are stocks swarming?

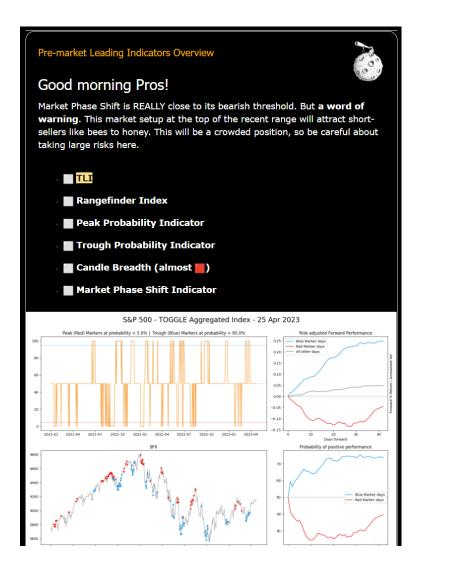


The TOGGLE Aggregated Indicator: bringing it all together



S&P 500 - TOGGLE Aggregated Index - 25 Apr 2023

Get it early in the morning and on toggle.ai/my-toggle



TODGGLE SPDR S&P 500 ETF Trust \$406.08 -6.55/-1.59% • Last Close • Bullish TLI • Bearish TLI Sep Feb Mar Nov Dec **TOGGLE Leading Indicator** \sim - TLI --- Bullish Threshold --- Bearish Threshold Feb Mar Sep No Dec Jan TOGGLE Leading Indicator is the aggregate of all TOGGLE insights on 5,000 US stocks. Learn more 🗹

Ο

Thank you

Will Jacobsen will@toggle.ai



TURN ON INSIGHTS. TURN OFF NOISE

Disclaimer

Note that past performance is not indicative of future performance

TOGGLE email briefings, newsletters, alerts, insights, and similar publications "Publications" do not reflect any opinions of TOGGLE or its affiliates. Publications are meant for informational purposes only, are not intended to serve as a recommendation to buy or sell any security in a brokerage account or any platform and are not an offer or sale of a security nor an endorsement or advertisement of the same. While TOGGLE seeks to ensure the accuracy of the information it presents, it has no obligation and shall not be liable for errors in any data, information, or Publications accessible through TOGGLE products or services. All investments involve risk, and the past performance of a security or financial product does not guarantee future results or returns. TOGGLE is not a broker-dealer nor an investment adviser, and makes no representations or warranties, express or implied, and disclaims any and all warranties with respect to any information accessible via any TOGGLE Publications or TOGGLE data.