IBKRWEBINARS.COM





July 10, 2023

Candlestick Forum

Identifying Breakout Patterns: Ultimate Entries Candlestick Logic

Stephen Bigalow

Founder & Managing Director Candlestick Forum

Exchange and Industry Sponsored Webinars are presented by unaffiliated third parties. Interactive Brokers LLC is not responsible for the content of these presentations. You should review the contents of each presentation and make your own judgment as to whether the content is appropriate for you. Interactive Brokers LLC does not provide recommendations or advice. This presentation is not an advertisement or solicitation for new customers. It is intended only as an educational presentation.

IBKRWEBINARS.COM





Disclosure:

Options involve risk and are not suitable for all investors. For information on the uses and risks of options, you can obtain a copy of the Options Clearing Corporation risk disclosure document titled Characteristics and Risks of Standardized Options by calling (312) 542-6901.

Futures are not suitable for all investors. The amount you may lose may be greater than your initial investment. Before trading futures, please read the <u>CFTC Risk Disclosure</u>. For a copy visit interactive brokers com

Day Trading can be extremely risky and may not be appropriate for individuals with limited resources, investment experience or low risk tolerance. Please review the <u>Day Trading Risk Disclosure</u> Statement before deciding whether Day Trading is appropriate for you.

There is a substantial risk of loss in foreign exchange trading. The settlement date of foreign exchange trades can vary due to time zone differences and bank holidays. When trading across foreign exchange markets, this may necessitate borrowing funds to settle foreign exchange trades. The interest rate on borrowed funds must be considered when computing the cost of trades across multiple markets.

The Order types available through Interactive Brokers LLC's Trader Workstation are designed to help you limit your loss and/or lock in a profit. Market conditions and other factors may affect execution. In general, orders guarantee a fill or guarantee a price, but not both. In extreme market conditions, an order may either be executed at a different price than anticipated or may not be filled in the marketplace.

There is a substantial risk of loss in trading futures and options. Past performance is not indicative of future results.

Any stock, options or futures symbols displayed are for illustrative purposes only and are not intended to portray recommendations.

- •IRS Circular 230 Notice: These statements are provided for information purposes only, are not intended to constitute tax advice which may be relied upon to avoid penalties under any federal, state, local or other tax statutes or regulations, and do not resolve any tax issues in your favor.
- •Interactive Brokers LLC is a member of NYSE FINRA SIPC



Identifying Breakouts With Candlestick patterns

www.candlestickforum.com

www.stephenbigalow.com



Disclaimer

Any stock, ETFs, options or futures symbols displayed are for illustrative purposes only and are not intended to portray recommendations. Past performance does not guarantee future results.

Charts provided by CQG and Metastock

The Major Candlestick Signals

- **≻**Doji
- Bullish & Bearish Engulfing Signals
- > Hammer
- ➤ Hanging Man
- ➢ Piercing Pattern
- Dark Cloud
- Bullish Harami
- Bearish Harami
- Morning & Evening Stars
- ➤ Kicker Signals
- ➤ Shooting Star
- ➤Inverted Hammer

Simple Scans
12 Major signals
50 -60 signals



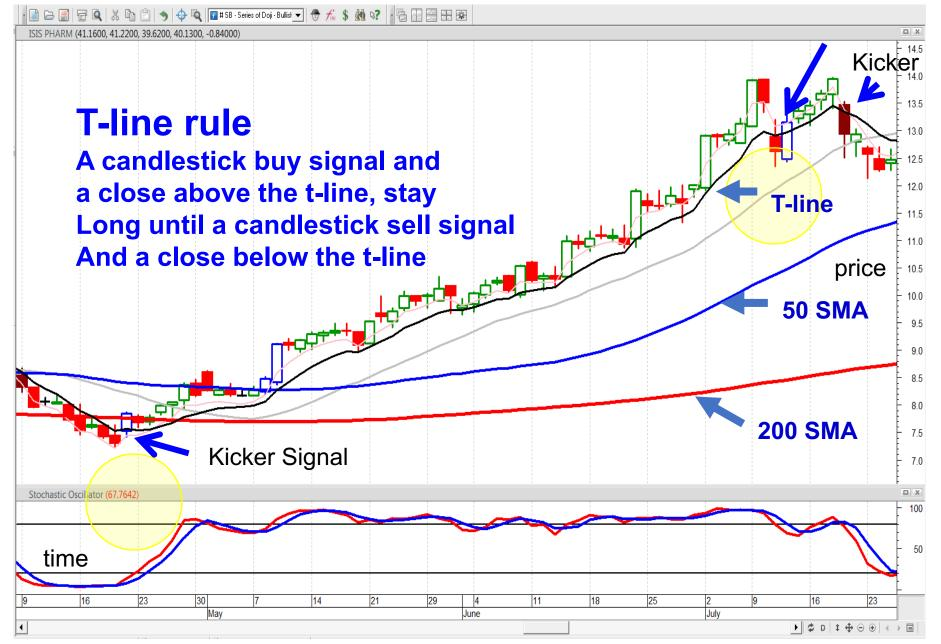
The price/trend will usually move in the direction of how the price opens after the doji



What is the T-line?

Fibonnacci Characteristics

www.candlestickforum.com



Any stock, ETFs, options or futures symbols displayed are for illustrative purposes only and are not intended to portray recommendations. Past performance does not guarantee future results.



Any stock, ETFs, options or futures symbols displayed are for illustrative purposes only and are not intended to portray recommendations. Past performance does not guarantee future results.

Source: CQG



Breakouts Illustrated with candlestick signals and Patterns

Candlestick Analysis

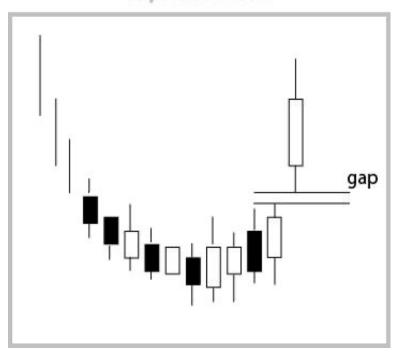
1. Direction of move

2. Timeliness of a move

3. Magnitude of a move

Fry Pan Bottom

Fry Pan Bottom



- The downtrend starts waning with the appearance of small trading bodies
- As the trend starts slowly curling up, a gap up in price indicates that strong buying sentiment has now returned



Any stock, ETFs, options or futures symbols displayed are for illustrative purposes only and are not intended to portray recommendations. Past performance does not guarantee future results.

Fry Pan Bottom



CQG Inc. © 2023 All rights reserved worldwide. http://www.cqg.com

S.IONQ - IONQ, Inc., Daily (Delayed by 15 mins) | Thu Apr 06 2023 14:10:32, CQG 22.12.8050

Source: CQG

Any stock, ETFs, options or futures symbols displayed are for illustrative purposes only and are not intended to portray recommendations. Past performance does not guarantee future results.



Dumpling Top

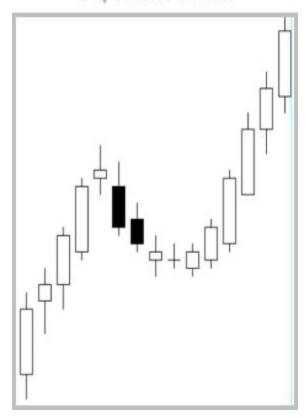


Source: CQG

Any stock, ETFs, options or futures symbols displayed are for illustrative purposes only and are not intended to portray recommendations. Past performance does not quarantee future results.

Jay Hook Pattern

Jay Hook Pattern



- The first move of the uptrend is very strong.
- A candlestick sell signal indicates a pullback about to occur.
- After a few days, small indecisive candles start to appear
 - Doji, small Hammers, Bullish Engulfing signals

J-hook expectations



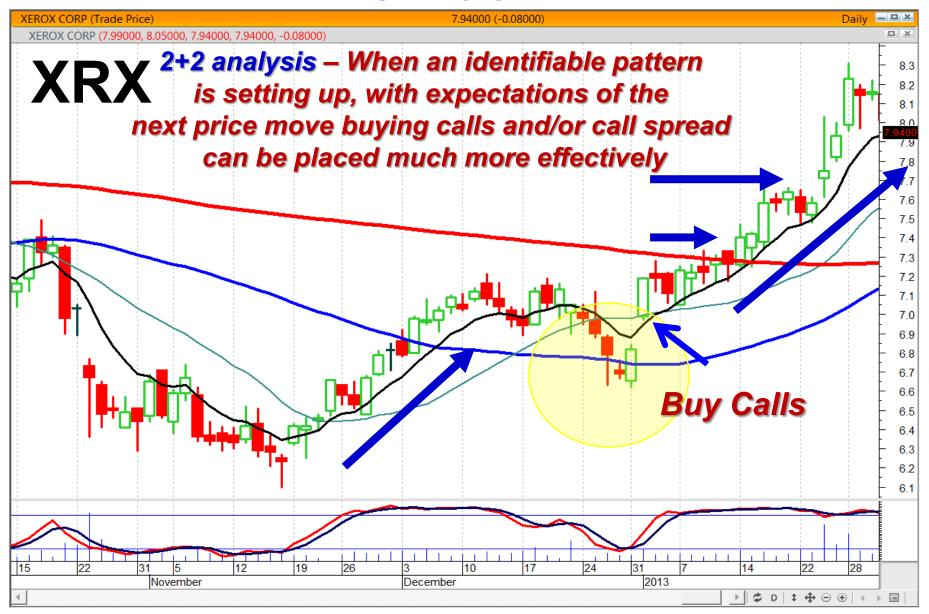
Source: Metastock

Any stock, ETFs, options or futures symbols displayed are for illustrative purposes only and are not intended to portray recommendations. Past performance does not guarantee future results.

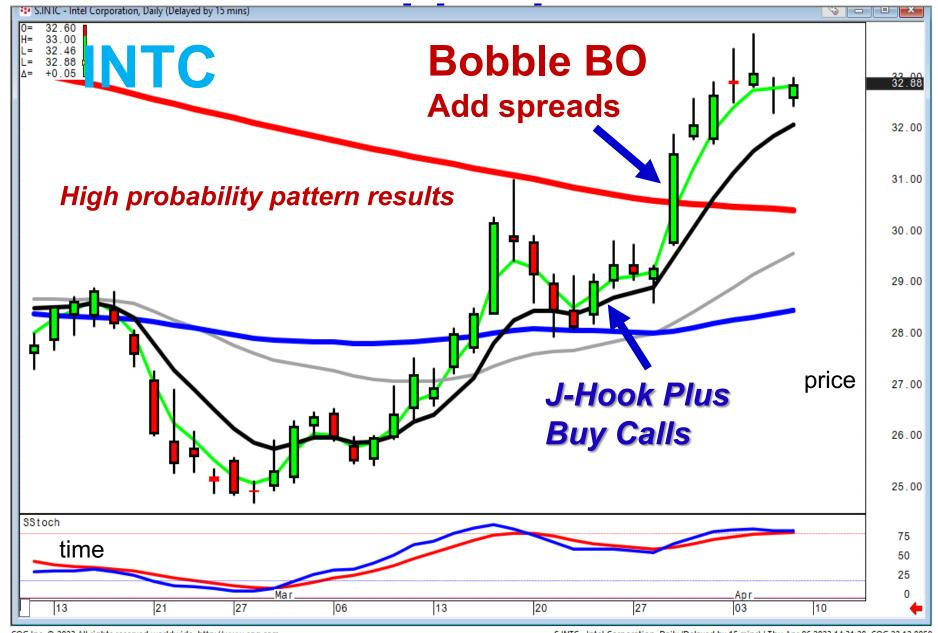


Any stock, ETFs, options or futures symbols displayed are for illustrative purposes only and are not intended to portray recommendations. Past performance does not guarantee future results.

J-hook



Any stock, ETFs, options or futures symbols displayed are for illustrative purposes only and are not intended to portray recommendations. Past performance does not guarantee future results.



CQG Inc. © 2023 All rights reserved worldwide. http://www.cqg.com

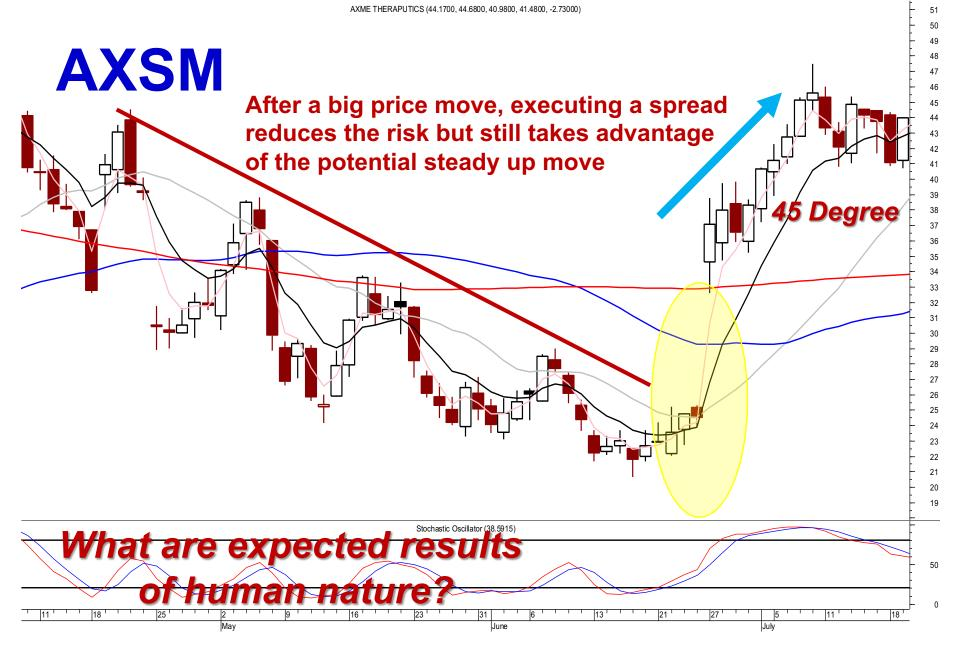
S.INTC - Intel Corporation, Daily (Delayed by 15 mins) | Thu Apr 06 2023 14:31:28, CQG 22.12.8050

Source: Metastock

Any stock, ETFs, options or futures symbols displayed are for illustrative purposes only and are not intended to portray recommendations. Past performance does not quarantee future results.

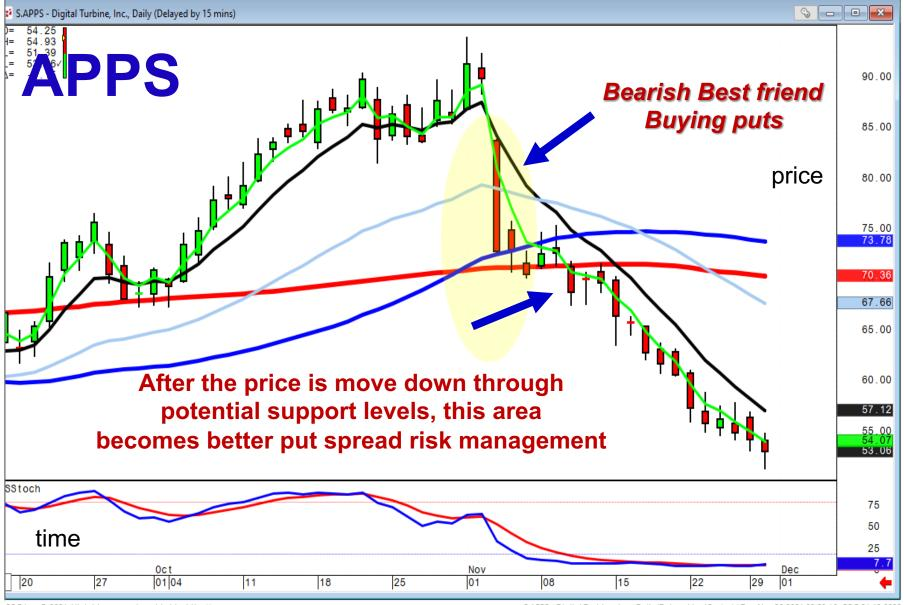


Best Friend signals



Source: Metastock

Any stock, ETFs, options or futures symbols displayed are for illustrative purposes only and are not intended to portray recommendations. Past performance does not quarantee future results.



CQG Inc. © 2021 All rights reserved worldwide. http://www.cgg.com

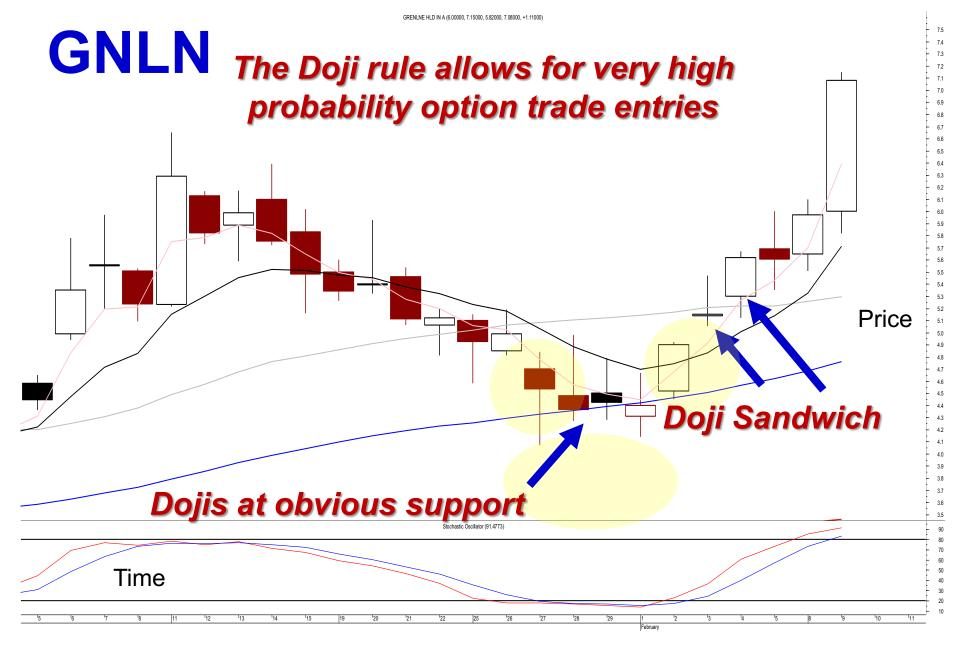
S.APPS - Digital Turbine, Inc., Daily (Delayed by 15 mins) | Tue Nov 30 2021 22:59:16, CQG 21.12.8085



The Doji Rule

www.candlestickforum.com

www.stephenbigalow.com



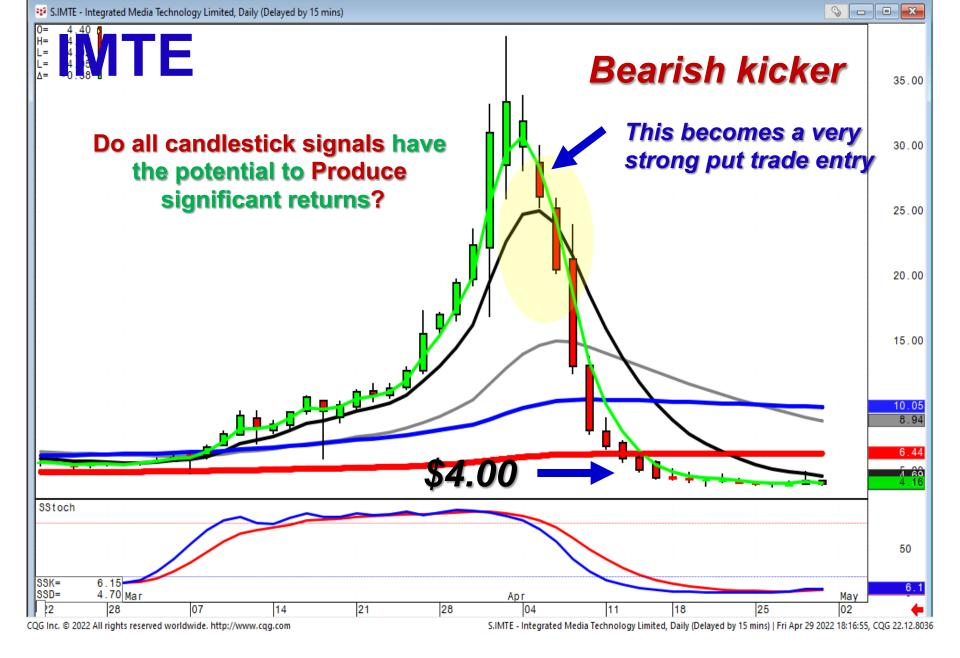
Any stock, ETFs, options or futures symbols displayed are for illustrative purposes only and are not intended to portray recommendations. Past performance does not guarantee future results.



Kickers

www.candlestickforum.com

www.stephenbigalow.com



Any stock, ETFs, options or futures symbols displayed are for illustrative purposes only and are not intended to portray recommendations. Past performance does not quarantee future results.

When to Buy? When to Sell?



Source: CQG

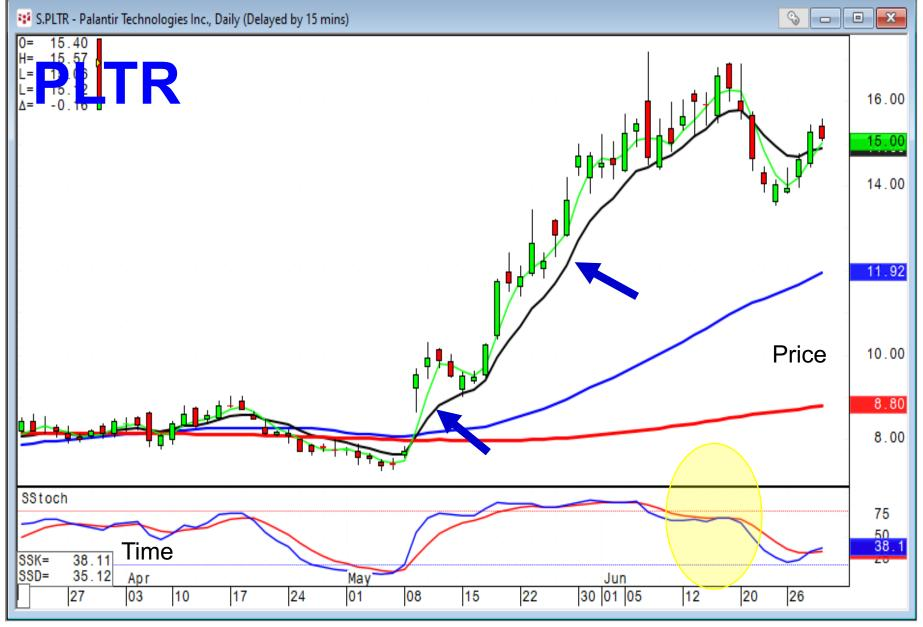
Any stock, ETFs, options or futures symbols displayed are for illustrative purposes only and are not intended to portray recommendations. Past performance does not guarantee future results.



Candlestick charts indicate what investor sentiment is 'actually' doing



The probabilities of candlestick patterns greatly improve option trade strategies

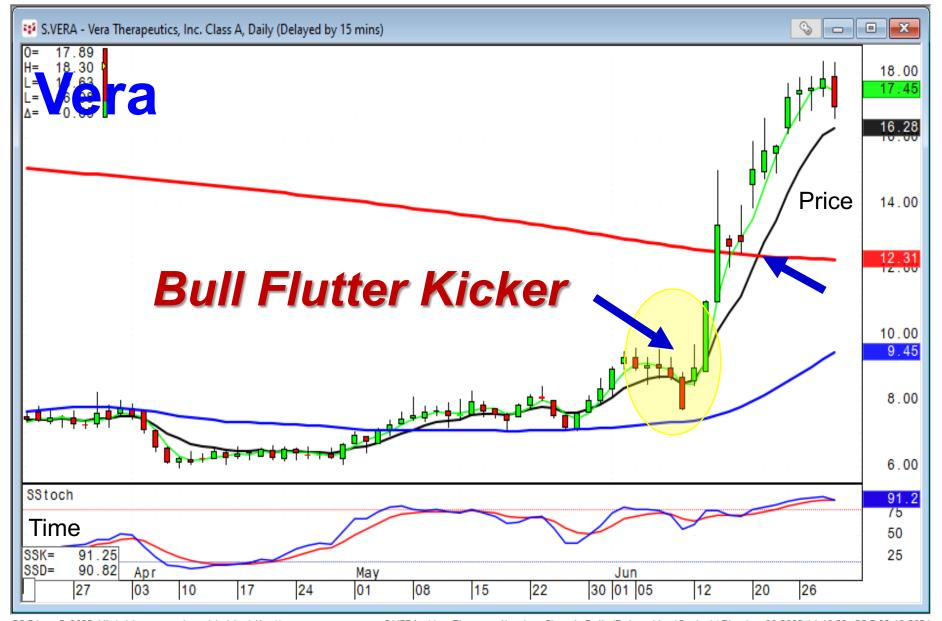


CQG Inc. © 2023 All rights reserved worldwide. http://www.cqg.com

S.PLTR - Palantir Technologies Inc., Daily (Delayed by 15 mins) | Thu Jun 29 2023 14:45:51, CQG 23.12.8031

Source: Metastock

Any stock, ETFs, options or futures symbols displayed are for illustrative purposes only and are not intended to portray recommendations. Past performance does not guarantee future results.



CQG Inc. © 2023 All rights reserved worldwide. http://www.cqg.com

S.VERA - Vera Therapeutics, Inc. Class A, Daily (Delayed by 15 mins) | Thu Jun 29 2023 14:46:59, CQG 23.12.8031



CQG Inc. © 2023 All rights reserved worldwide. http://www.cqg.com

S.SWBI - Smith & Wesson Brands, Inc., Daily (Delayed by 15 mins) | Thu Jun 29 2023 14:48:24, CQG 23.12.8031

Source: Metastock

Any stock, ETFs, options or futures symbols displayed are for illustrative purposes only and are not intended to portray recommendations. Past performance does not guarantee future results.



CQG Inc. © 2023 All rights reserved worldwide. http://www.cqg.com

S.ARLO - Arlo Technologies, Inc., Daily (Delayed by 15 mins) | Thu Jun 29 2023 14:49:45, CQG 23.12.8031

Any stock, ETFs, options or futures symbols displayed are for illustrative purposes only and are not intended to portray recommendations. Past performance does not guarantee future results.



Any stock, ETFs, options or futures symbols displayed are for illustrative purposes only and are not intended to portray recommendations. Past performance does not guarantee future results.



Any stock, ETFs, options or futures symbols displayed are for illustrative purposes only and are not intended to portray recommendations. Past performance does not guarantee future results.



Source: CQG

Any stock, ETFs, options or futures symbols displayed are for illustrative purposes only and are not intended to portray recommendations. Past performance does not quarantee future results.



High Probability Expected results Human Nature

www.candlestickforum.com

www.stephenbigalow.com




Candlestick Signals Alert that new Investor Sentiment Has appeared

www.candlestickforum.com


www.stephenbigalow.com

BOOKS






\$5577



Candlestick Profits - Eliminating Emotions With Candlestick Analysis

\$67⁷⁷



Profitable Candlestick Trading

\$47⁹⁵



Breakout Strategies With Candlestick patterns

www.candlestickforum.com

www.stephenbigalow.com