IBKRWEBINARS.COM





#### October 11, 2023

### WisdomTree Europe

# WisdomTree Commodity Outlook – Cycles, China and the Energy Transition

#### **Nitesh Shah**

Head of Commodities & Macroeconomic Research WisdomTree Europe

Exchange and Industry Sponsored Webinars are presented by unaffiliated third parties. Interactive Brokers LLC is not responsible for the content of these presentations. You should review the contents of each presentation and make your own judgment as to whether the content is appropriate for you. Interactive Brokers LLC does not provide recommendations or advice. This presentation is not an advertisement or solicitation for new customers. It is intended only as an educational presentation.

#### IBKRWEBINARS.COM





#### **Disclosure:**

Options involve risk and are not suitable for all investors. For information on the uses and risks of options, you can obtain a copy of the Options Clearing Corporation risk disclosure document titled Characteristics and Risks of Standardized Options by visiting ibkr.com/occ. Multiple leg strategies, including spreads, will incur multiple transaction costs.

Futures are not suitable for all investors. The amount you may lose may be greater than your initial investment. Before trading futures, please read the <a href="CFTC Risk Disclosure">CFTC Risk Disclosure</a>. For a copy visit interactivebrokers.com.

There is a substantial risk of loss in foreign exchange trading. The settlement date of foreign exchange trades can vary due to time zone differences and bank holidays. When trading across foreign exchange markets, this may necessitate borrowing funds to settle foreign exchange trades. The interest rate on borrowed funds must be considered when computing the cost of trades across multiple markets.

The Order types available through Interactive Brokers LLC's Trader Workstation are designed to help you limit your loss and/or lock in a profit. Market conditions and other factors may affect execution. In general, orders guarantee a fill or guarantee a price, but not both. In extreme market conditions, an order may either be executed at a different price than anticipated or may not be filled in the marketplace.

There is a substantial risk of loss in trading futures and options. Past performance is not indicative of future results.

Any stock, options or futures symbols displayed are for illustrative purposes only and are not intended to portray recommendations.


- •IRS Circular 230 Notice: These statements are provided for information purposes only, are not intended to constitute tax advice which may be relied upon to avoid penalties under any federal, state, local or other tax statutes or regulations, and do not resolve any tax issues in your favor.
- •Interactive Brokers LLC is a member of NYSE FINRA SIPC



October 2023

## Commodity Outlook 2023/24

**Cycles, China and the Energy Transition** 





## Table of contents

1. Cyclical recovery

Green arms race

2 China woes

**3** El Niño returns

4. Oil outlook

**5.** Gold outlook



1.
Cyclical recovery

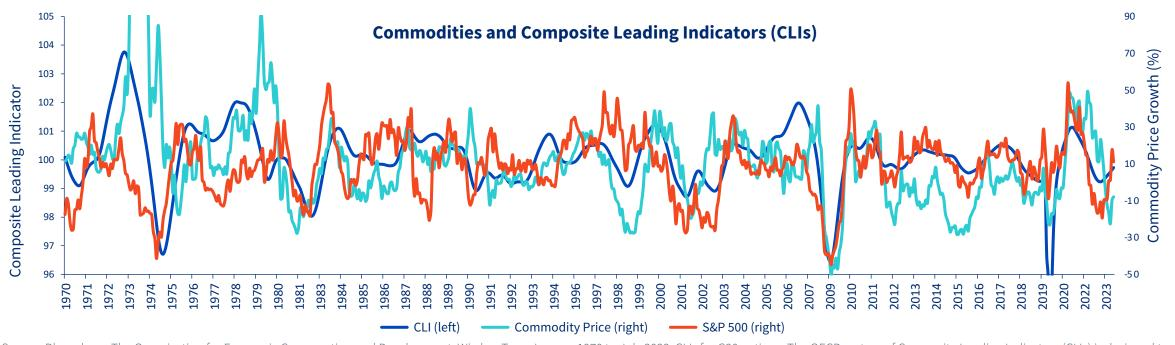


# Leading indicators point to a turn in global economic cycle



#### **Composite Leading Indicators bottomed out earlier this year**

- Cyclical assets like equities have been recovering
- Commodities are beginning to turn



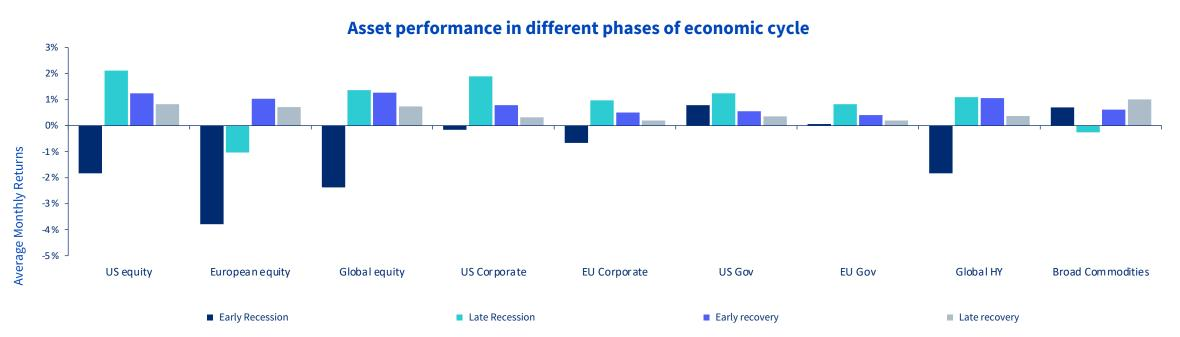
Source: Bloomberg, The Organisation for Economic Co-operation and Development, WisdomTree. January 1970 to July 2023. CLIs for G20 nations. The OECD system of Composite Leading Indicators (CLIs) is designed to provide early signals of turning points in business cycle







- Historically, equities start to perform earlier in economic cycle (positive in late recession)
- Commodities tend to still post losses in late recession but pick up as the recovery starts
- Commodities perform even better in late recovery



Source: WisdomTree, Bloomberg, National Bureau of Economic Research, WisdomTree. January 1960 to June 2023. 'Early' is defined as the first half of an economic phase. 'Late' is defined as the second half of an economic phase. To account for different lengths of recessions and recoveries, monthly returns have been time weighted. Asset descriptions at the end.

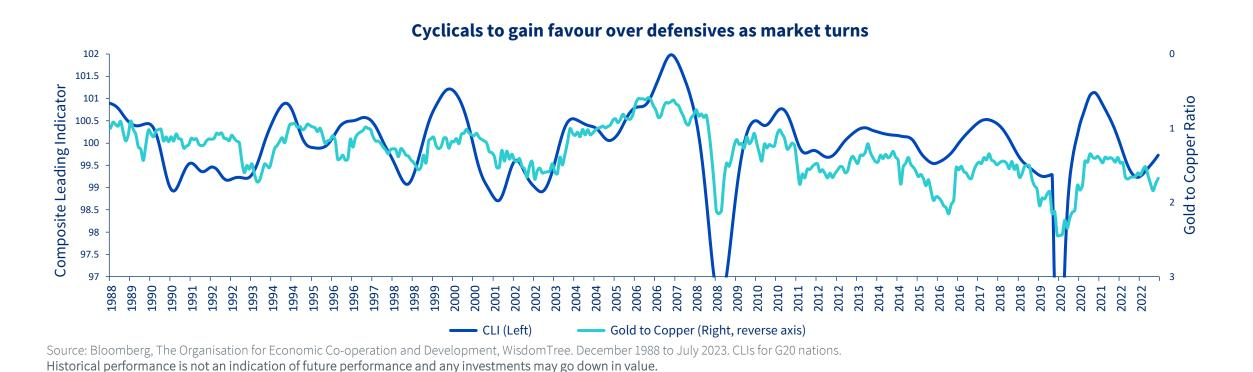
Historical performance is not an indication of future performance and any investments may go down in value.

# Commodity gains likely to shift from defensives, like gold, to cyclicals





- Gold is a defensive asset and has done well in a time of economic, financial and geopolitical uncertainty
- But as we progress through the economic cycle, we expect cyclical commodities,
   like copper, to prosper



Any stock, options or futures symbols displayed are for illustrative purposes only and are not intended to portray recommendations. Past performance is not necessarily indicative of future results.



2.
China woes

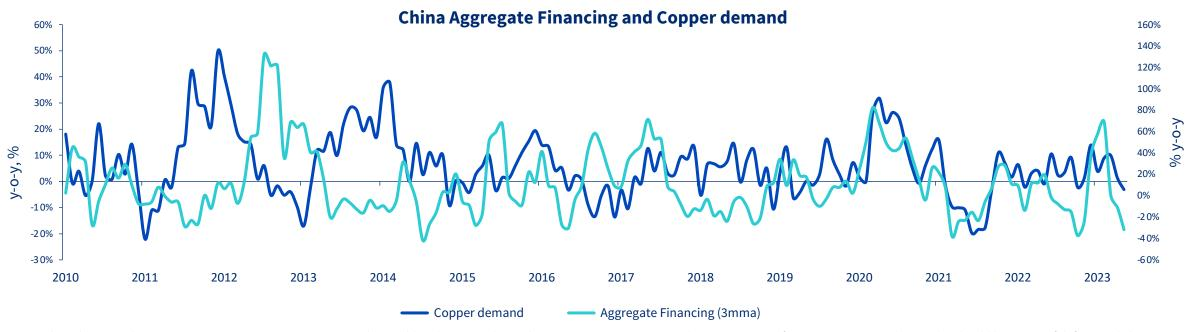


# China's disappointment casts a dark cloud on commodities

#### **China numbers disappoint**



- China's post-COVID-19 reopening recovery has fallen short of expectations
- Aggregate financing to the real economy in July 2023 was at the lowest level since 2017, but August 2023 numbers picked up briskly
- Historically, metal demand in China has been strongly linked to financing conditions



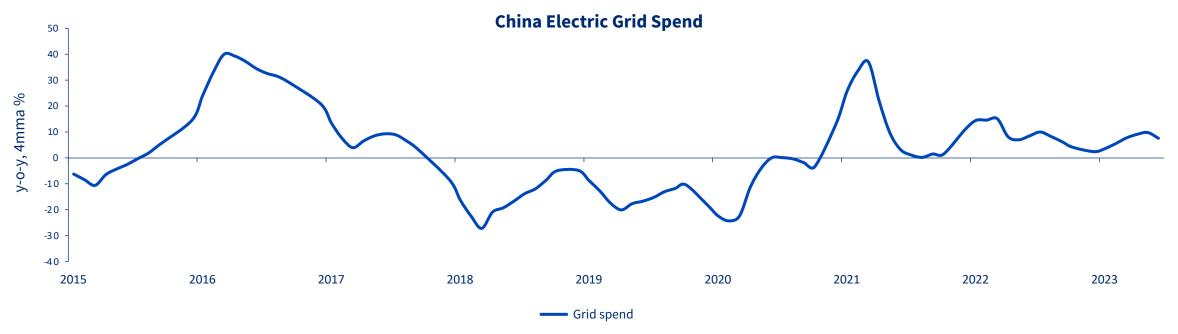
Source: Bloomberg, WisdomTree. January 2010 to August 2023. Combines old and new Total Social Financing measures to get a longer aggregate financing timeseries, but reader should be aware of definitional changes in 2018. Historical performance is not an indication of future performance and any investments may go down in value.

## China's strategic planning may lend structural support



#### China grid spending on the rise

- Electric grid building is very copper intensive
- China is accelerating electric grid spending, taking advantage of relatively cheap copper prices and trying to catch up on net-zero commitments



Source: Bloomberg, WisdomTree. March 2015 to August 2023. 4 month moving average Historical performance is not an indication of future performance and any investments may go down in value.

#### No Bazooka but a long list of piece-meal stimulus in China

Date	Measure		
2 June 2023	State Council confirmed more support for Electric Vehicles, with details to follow later by The Ministry of Commerce (Mofcom) and The Ministry of Finance (MoF)		
13 June 2023	10bps open market operations (OMO) seven-day reverse repo rate cut		
15 June 2023	15 bps medium-term lending facility (MLF) cut		
20 June 2023	10 bps loan prime rate (LPR) cut for both 1-yr and 5-yr		
29 June 2023	State Council pledged to promote home decoration and home appliance consumption		
30 June 2023	The People's Bank of China (PBoC) added RMB200bn relending quota to support agriculture, small to medium sized businesses and the private sector		
7 July 2023	National Development and Reform Commission (NDRC) set up project-loan connection mechanism with 7 banks including policy banks to support investment		
10 July 2023	PBoC The National Administration of Financial Regulation (NAFR) extended the 16 measures to support the property sector to the end of 2024		
12 July 2023	Premier Li Qiang held a conference with major platform companies after PBoC and NAFR signalled an end to the regulatory revamp earlier on 7 July		
12 July 2023	Mofcom issued a document supporting consumption of home appliances and decorations		
14 July 2023	PBoC confirmed a soft but real cut on outstanding mortgage rates		
19 July 2023	The Chinese Communist Party and State Council issued a joint document to support the private economy		
21 July 2023	Ministries led by the NDRC issues a document to support consumption of electronics and autos		
21 July 2023	State Council mentions support to old village redevelopment in mega/extra-big cities		
24 July 2023	NDRC publishes a document to support private investment		
27 July 2023	Ministry of Housing and Urban-Rural Development (MOHURD) hinted at more property easing, including lowering down-payment ratio and mortgage rate, tax and fee cuts for upgrade transactions		
28 July 2023	Ministry of Industry and Information Technology (MIIT) issued an action plan to stabilise light industries		
31 July 2023	NDRC issued a document containing 20 measures to restore and expand consumption		
1 August 2023	NDRC unveiled detailed measures to bolster private economy		
13 August 2023	State Council issues guidance to attract Foreign Direct Investment		
15 August 2023	The first asymmetric policy rate cuts from the PBoC with 10pbs OMO rate cut and 15bps MLF rate cut		
21 August 2023	10bps cut 1-year LPR and no change on 5-year LPR (disappointment relative to expectations)		





In recent months, the pace of piece-meal policy announcements have intensified



Source: Government announcements, various media





3

### El Niño returns



#### El Niño impacts weather and thus crop growing conditions and energy demand



The World Meteorological Organization (WMO) forecasts that there is a 90% probability of the El Niño event continuing during the second half of 2023.

What is the El Niño phenomenon?

The El Niño Southern Oscillation (ENSO) is an oceanic-atmospheric phenomenon whose origins lie in abnormal variations in surface water temperatures in the Central and Eastern Pacific (Latin American coast).

When El Niño starts picking up – trade winds slow down and the warm water near Asia starts moving back eastward across the Pacific, reaching the coast of South America. The drift in warm water also moves evaporation and rain such that southeast Asia and Australia tend to get drier while Peru and Ecuador tend to see more precipitation.

El Niño typically picks up over the summer and shows its strongest effects over the winter in the Northern Hemisphere.

#### EL NIÑO CLIMATE IMPACTS December-February Arctic Pacific Ocean Atlantic Ocean Africa Indian Ocean Atlantic South Ocean America

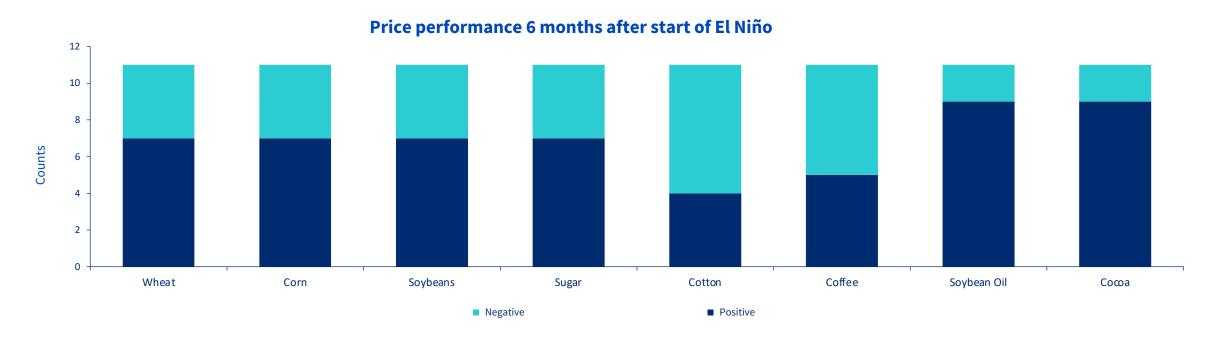
Source: World Meteorological Organization (WMO), National Oceanic and Atmospheric Organisation (NOAA).

# El Niño could be another catalyst for commodity price gains

#### El Niño has generally been price-positive for agricultural commodities



- In 8 of the last 11 occurrences, wheat, soybean oil and cocoa traded higher by an average of 14%, 6% and 16% respectively, 6 months after the El Niño started
- In 9 out of the past 11 occurrences, soybean oil and cocoa traded higher



Source: National Oceanic and Atmospheric Organisation (NOAA), Bloomberg, WisdomTree, data from January 1963 to July 2023. Based on the last 11 El Niño episodes since 1963 for all commodities. Historical performance is not an indication of future performance and any investments may go down in value.



4

### Oil outlook

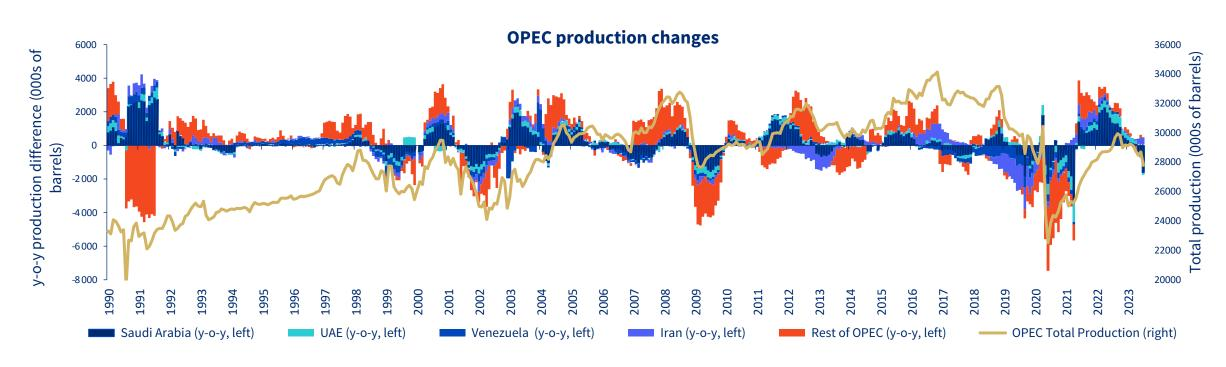


### Oil markets are tightening as OPEC slams on the brakes

#### Organization for Petroleum Exporting Countries (OPEC) aggressively cuts back on production.



- Most OPEC countries are still struggling to keep up with their quotas
- Saudi Arabia made massive voluntary cuts
- OPEC's allies, like Russia, are also cutting back aggressively



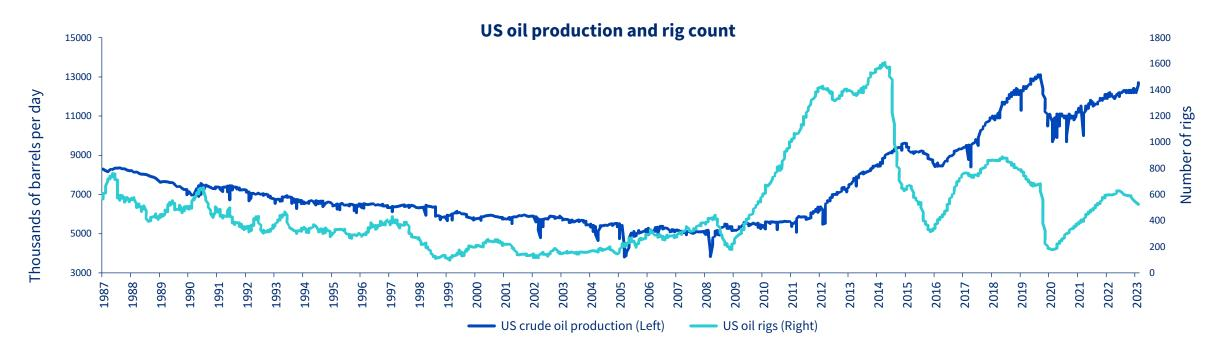
Source: Bloomberg, WisdomTree. January 1990 to July 2023. Historical performance is not an indication of future performance and any investments may go down in value.

## US oil production rising despite rig counts contracting

#### Despite rigs in operation declining, US oil production keeps rising



 US's lead over Saudi Arabia and Russia keeps widening as it expands production while the latter contract



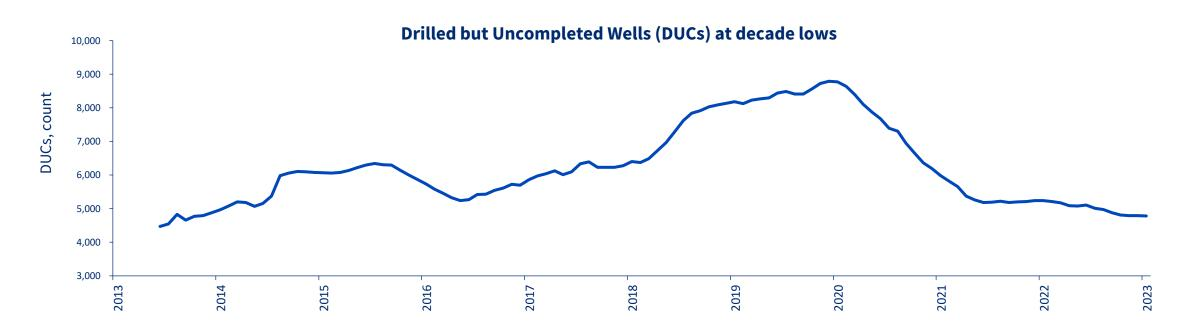
Source: Bloomberg, Energy Information Administration, WisdomTree. July 1987 to July 2023. Historical performance is not an indication of future performance and any investments may go down in value.

## US production fuelled by wells drilled in the past



#### We question how long US production can keep rising

- Drilled but uncompleted (DUCs) wells are often opened when financing conditions are tighter, and demand looks less certain
- That requires less new drilling
- Given DUCs are finite, using past drilling to increase current production cannot last forever



Source: Energy Information Administration, December 2013 to July 2023. Historical performance is not an indication of future performance and any investments may go down in value.



**5.** 

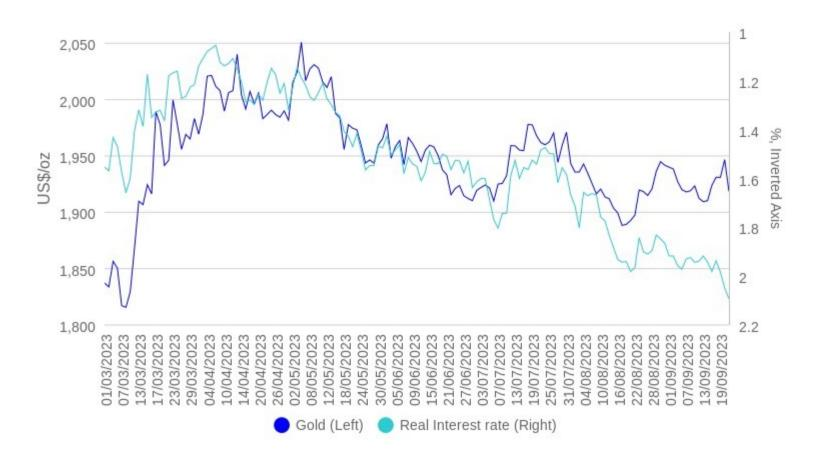
### Gold outlook



#### Gold defying bond headwinds....



#### Gold vs real rates (Treasury Inflation-Protected Securities yield)

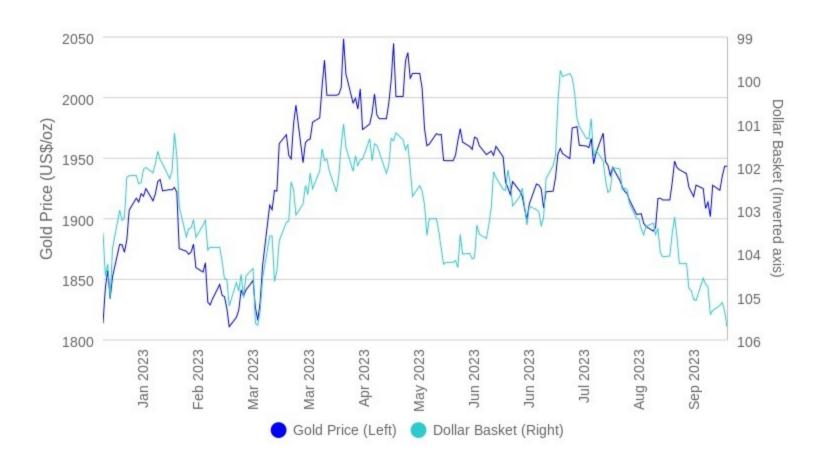


Source: WisdomTree, Bloomberg, 01/03/2023 – 22/09/2023

#### ...and strong Dollar headwinds



#### Gold vs Dollar Basket



Source: WisdomTree, Bloomberg, 02/01/2023 - 22/09/2023

#### ...but institutional flows into gold exchange traded products remain negative



#### Gold held in exchange-traded products

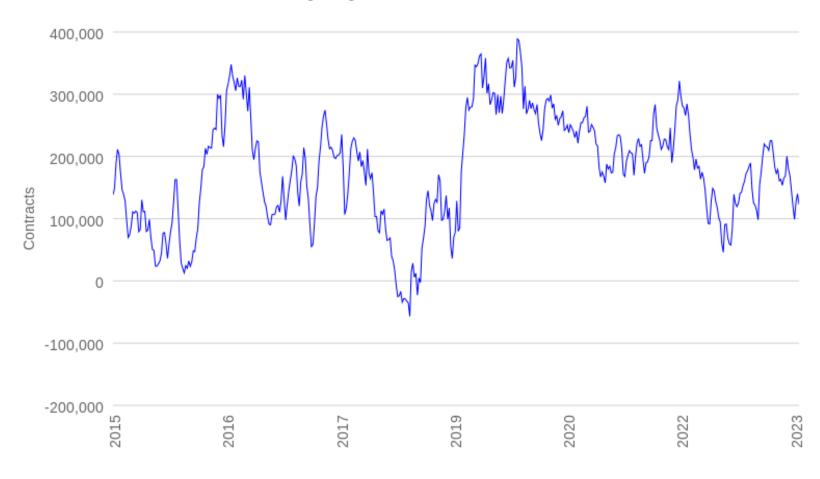


Source: WisdomTree, Bloomberg, 01/01/2015 - 22/09/2023

#### ...and institutional sentiment remains muted



#### Net speculative positioning in gold futures



Source: WisdomTree, Bloomberg, 01/04/2015 - 22/09/2023

#### Retail demand, however, is very strong especially in emerging markets



#### Shanghai Gold Premium



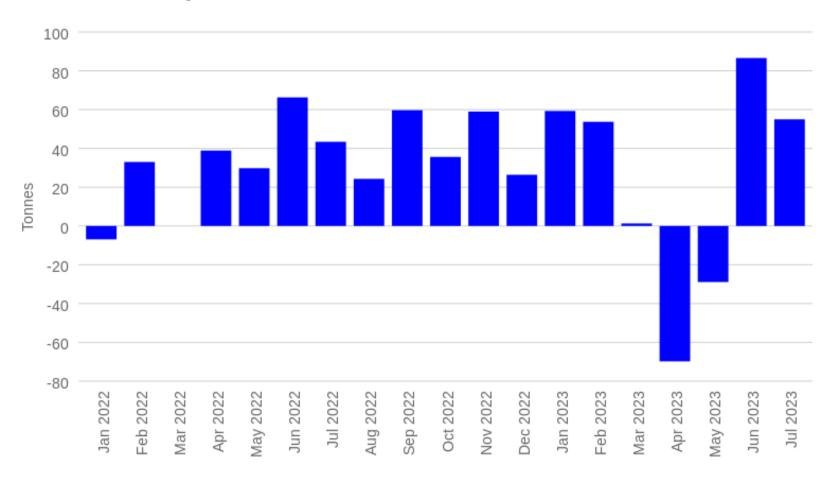
Source: WisdomTree, Bloomberg, February 2010 – September 2023. 30-day moving average.

Historical performance is not an indication of future performance and any investments may go down in value.

#### Central banks are continuing to buy at record levels



#### Central bank gold purchases



Source: WisdomTree, International Monetary Fund, World Gold Council. January 2022 – July 2023. Historical performance is not an indication of future performance and any investments may go down in value.



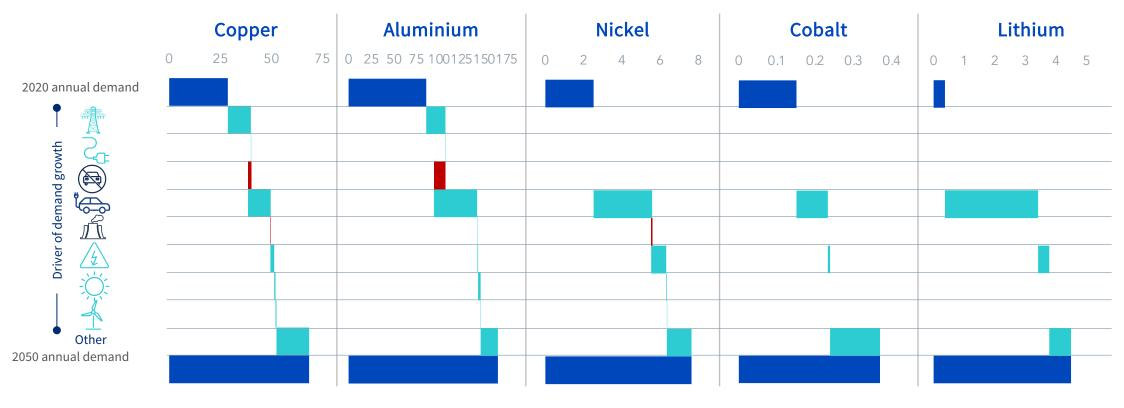
6.

Green arms race





#### The energy transition could be the largest driver of metal demand


















Solar generation



Wind generation

Source: Wood Mackenzie, 2023. Forecasts aligned to 1.5 degree scenario. Data presented in Millions of Tonnes. Negative growth in red. Forecasts are not an indicator of future performance and any investments are subject to risks and uncertainties.

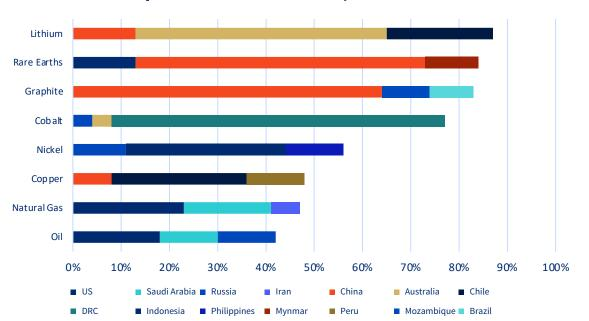
#### Sourcing critical raw materials will remain a challenge for the energy transition



#### **Extraction resources are geographically concentrated**

Weaning away from hydrocarbon resources is a challenge because metal mining is even more geographically concentrated than oil and gas

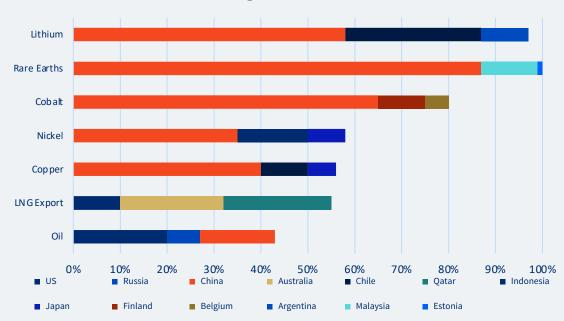
#### **Top 3 Extraction Countries, Market Share**



#### Processing resources are even more geographically concentrated, with China dominating

China dominates in every metal processing value chain

**Top 3 Processing Countries, Market Share** 



Source: International Energy Agency, WisdomTree, 2021. LNG = liquefied natural gas; US = United States; DRC = Democratic Republic of Congo. Historical performance is not an indication of future performance and any investments may go down in value.

#### Green arms race



#### **Inflation Reduction Act**

The 2022 Inflation Reduction Act (IRA) in the USA aims to spur investment in domestic green technology. The majority of the \$394 billion in energy and climate funding in the IRA is in the form of tax credits with strings attached to local sourcing and processing.

#### **REPowerEU**

The European Union launched REPowerEU, an ambitious plan to reduce EU dependence on fossil-fuel imports and accelerate the green transition.

In July 2023, the European Investment Bank (EIB) increased the financing targets by 50% to €45 billion until 2027. This additional financing is expected to mobilise over €150 billion in new green investments, helping Europe cut its carbon emissions to net zero by 2050.

#### **Critical Raw Material Act**

New legislation currently being discussed by the European Union tripartite to onshore more of the supply chain (see next slide)



Sources: Data from The White House (2022) and The European Investment Bank (2023).





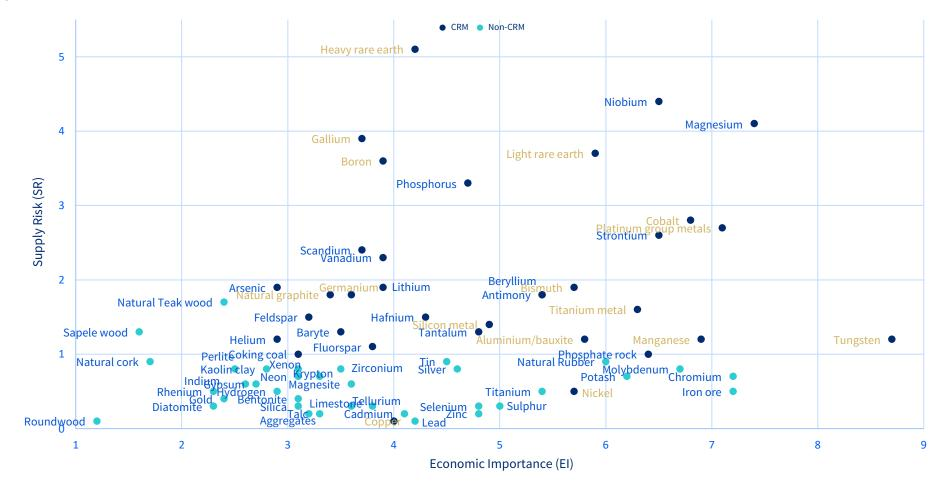
#### European Union prepares for local sourcing



#### **Critical Raw Material (CRM) Act**

The European Commission's Critical Raw Materials Act proposal sets hard targets for domestic capacities in Strategic Raw Materials by 2030. The European Council's counterproposal sets even higher targets (Council's proposals in parenthesis):

- at least 10% of the EU's annual consumption for extraction
- at least 40% (50%) of the EU's annual consumption for processing
- at least 15% (20%) of the EU's annual consumption for recycling
- no more than 65% of the EU's annual consumption from a single third country



Source: European Commission, WisdomTree. To be classified as a CRM, Economic Importance has to be scored higher or equal to 2.9 and Supply Risk scored higher or equal to 1, with the exception of copper and nickel.17 of the 34 CRMs are designated at Strategic Raw Materials (SRMs), denoted in gold text. Historical performance is not an indication of future performance and any investments may go down in value.



#### Long lead times for projects



Source: Wood Mackenzie, based on historical examples of timelines HPAL = High Pressure Acid Leaching

Historical performance is not an indication of future performance and any investments may go down in value.

Electric vehicles Batteries Cathodes







Raw material extraction

#### Greenflation



#### **Resource nationalisation**

- Chile (second largest lithium producer, with largest lithium reserves) has threatened to nationalise the industry
- Chile is also the largest copper producer in the world and has mining royalties to bring its mining taxes to highest level in world

#### **Knowledge gaps**

Significant knowledge gaps are likely to inhibit rapid production of raw material processing and mining capabilities



#### **Reshoring/onshoring**

IRA, CRM Act are examples of efforts to bring more supply chain production close to the consumer market

#### **Tit-for-tat trade restrictions**

China will restrict the exports of gallium and germanium used in semiconductors and electric vehicles

Source: WisdomTree

#### Questions

+ For more information and insights please visit:

wisdomtree.eu

High quality, profitable, dividend growing companies for the core of your portfolio

wisdomtree.eu/global-quality-dividend-growth

Megatrends:
the disruptive forces
shaping our future

wisdomtree.eu/megatrend-etfs

A diversified approach to commodities

wisdomtree.eu/broad-commodities



#### Asset descriptions



Asset	Index	Bloomberg code
US equity	S&P 500 Total Return Index	SPXT Index
European equity	EURO STOXX 50 Net Return EUR	SX5T Index
Global equity	MSCI World Net Total Return USD Index	NDDUWI Index
US Corporate	Bloomberg U.S. Corporate Investment Grade	LUACTRUU Index
EU Corporate	Bloomberg Euro-Aggregate: Corporates	LECPTRUH Index
US Gov	Bloomberg US Government Bond	LUAGTRUU Index
EU Gov	Bloomberg Euro Government	H02001US Index
Global HY	Bloomberg Global High Yield	LG30TRUH Index
Commodities	Bloomberg Commodity Total Return	BCOMTR Index

#### Important information



Marketing communications issued in the European Economic Area ("EEA"): This document has been issued and approved by WisdomTree Ireland Limited, which is authorised and regulated by the Central Bank of Ireland.

Marketing communications issued in jurisdictions outside of the EEA: This document has been issued and approved by WisdomTree UK Limited, which is authorised and regulated by the United Kingdom Financial Conduct Authority.

WisdomTree Ireland Limited and WisdomTree UK Limited are each referred to as "WisdomTree" (as applicable). Our Conflicts of Interest Policy and Inventory are available on request.

For professional clients only. The information contained in this document is for your general information only and is neither an offer for sale nor a solicitation of an offer to buy securities or shares. This document should not be used as the basis for any investment decision. Investments may go up or down in value and you may lose some or all of the amount invested. Past performance is not necessarily a guide to future performance. Any decision to invest should be based on the information contained in the appropriate prospectus and after seeking independent investment, tax and legal advice.

The application of regulations and tax laws can often lead to a number of different interpretations. Any views or opinions expressed in this communication represent the views of WisdomTree and should not be construed as regulatory, tax or legal advice.

WisdomTree makes no warranty or representation as to the accuracy of any of the views or opinions expressed in this communication. Any decision to invest should be based on the information contained in the appropriate prospectus and after seeking independent investment, tax and legal advice.

This document is not, and under no circumstances is to be construed as, an advertisement or any other step in furtherance of a public offering of shares or securities in the United States or any province or territory thereof. Neither this document nor any copy hereof should be taken, transmitted or distributed (directly or indirectly) into the United States.

Although WisdomTree endeavours to ensure the accuracy of the content in this document, WisdomTree does not warrant or guarantee its accuracy or correctness. Where WisdomTree has expressed its own opinions related to product or market activity, these views may change. Neither WisdomTree, nor any affiliate, nor any of their respective officers, directors, partners, or employees accepts any liability whatsoever for any direct or consequential loss arising from any use of this document or its contents.