IBKRWebinars



www.ibkrcampus.com/webinars www.ibkrcampus.eu/webinars February 22, 2024

WisdomTree Europe Investment Trends In 2024

Mobeen Tahir, CFA

Director, Macroeconomic Research & Tactical Solutions WisdomTree Europe

Exchange and Industry Sponsored Webinars are presented by unaffiliated third parties. IBKR is not responsible for the content of these presentations. You should review the contents of each presentation and make your own judgment as to whether the content is appropriate for you. IBKR does not provide recommendations or advice. This presentation is not an advertisement or solicitation for new customers. It is intended only as an educational presentation.

IBKRWebinars



www.ibkrcampus.com/webinars www.ibkrcampus.eu/webinars

Disclosure:

Options involve risk and are not suitable for all investors. For information on the uses and risks of options, you can obtain a copy of the Options Clearing Corporation risk disclosure document titled Characteristics and Risks of Standardized Options by visiting ibkr.com/occ. Multiple leg strategies, including spreads, will incur multiple transaction costs.

Futures are not suitable for all investors. The amount you may lose may be greater than your initial investment. Before trading futures, please read the <u>CFTC Risk Disclosure</u>. For a copy visit your local Interactive Brokers Website.

Security futures involve a high degree of risk and are not suitable for all investors. The amount you may lose may be greater than your initial investment. Before trading security futures, please read the <u>Security Futures Risk Disclosure Statement</u>. For a visit copy your local Interactive Brokers Website.

There is a substantial risk of loss in foreign exchange trading. The settlement date of foreign exchange trades can vary due to time zone differences and bank holidays. When trading across foreign exchange markets, this may necessitate borrowing funds to settle foreign exchange trades. The interest rate on borrowed funds must be considered when computing the cost of trades across multiple markets.

The Order types available through Interactive Brokers Trader Workstation are designed to help you limit your loss and/or lock in a profit. Market conditions and other factors may affect execution. In general, orders guarantee a fill or guarantee a price, but not both. In extreme market conditions, an order may either be executed at a different price than anticipated or may not be filled in the marketplace.

Trading in digital assets, including cryptocurrencies, is especially risky and is only for individuals with a high-risk tolerance and the financial ability to sustain losses. Eligibility to trade in digital asset products may vary based on jurisdiction. For more information about the risks surrounding the trading of Digital Assets please see the "Disclosure of Risks of Trading Digital Assets".

There is a substantial risk of loss in trading futures and options. Past performance is not indicative of future results.

Any stock, options or futures symbols displayed are for illustrative purposes only and are not intended to portray recommendations.

IRS Circular 230 Notice: These statements are provided for information purposes only, are not intended to constitute tax advice which may be relied upon to avoid penalties under any federal, state, local or other tax statutes or regulations, and do not resolve any tax issues in your favor.

Interactive Brokers LLC is a member of NYSE FINRA SIPC

Interactive Brokers Canada Inc - Is a member of the Canadian Investment Regulatory Organization (CIRO) and Member - Canadian Investor Protection Fund

Interactive Brokers (U.K.) Limited is authorised and regulated by the Financial Conduct Authority. FCA Register Entry Number 208159

Interactive Brokers Ireland Limited is regulated by the Central Bank of Ireland. CBI, reference number C423427

Interactive Brokers Australia Pty. Ltd. - ABN 98 166 929 568 is licensed and regulated by the Australian Securities and Investments Commission AFSL: 453554

Interactive Brokers Singapore Pte. Ltd. - Is licensed and regulated by the Monetary Authority of Singapore. MAS, Licence No. CMS100917

Interactive Brokers Hong Kong Limited is regulated by the Hong Kong Securities and Futures Commission, and is a member of the SEHK and the HKFE

Interactive Brokers India Pvt. Ltd. member: NSE, BSE, SEBI. Regn. No. SEBI Registration No. INZ000217730; NSDL: IN-DP-NSDL-301-2008

Interactive Brokers Central Europe Zrt. is licensed and regulated by the Central Bank of Hungary (Magyar Nemzeti Bank) under no. H-EN-III-623/2020

As with all investments, your capital is at risk



Investment Trends for 2024





Table of contents

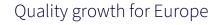
1. Japan continues to reform

6. Artificial Intelligence will fuel other megatrends

2. Emerging markets have reached peak pessimism

3. Geopolitical risks

4.



5. Energy Transition



1. Japan continues to reform





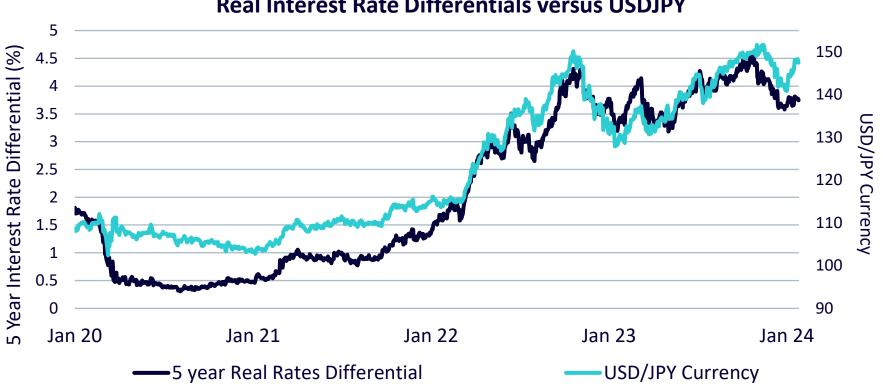
New NISA system (from 2024)	Tsumitate Long-term Investmen					
Tax exemption period	Unlimited (new)					
Annual Limit	¥1.2mn (tripled)	¥2.4mn (doubled)				
Total Investment Limit	¥18mn (new)					
Eligible Investments	Mutual Funds suitable for long- term investments	Stocks and mutual funds				
Eligibility	Individuals 18 or older (junior NISA abolished)					
Launch	Jan '24					

Current NISA system	Tsumitate	Long-term Investment				
Tax exemption period	20yrs	5yrs				
Annual Limit	¥0.4mn	¥1.2mn				
Total Investment Limit	¥8mn	¥6mn				
Eligible Investments	Mutual Funds suitable for long-term investments	Stocks and mutual funds				
Eligibility	Adults +Junior NISA for under 20yrs					

Source: Japan Financial Services Agency (FSA), WisdomTree as of 31 December 2023. The Tsumitate NISA is a tax-efficient investment account designed for monthly investments into Japanese-domiciled mutual funds.

Monetary policy likely to stay on hold until H2 2024





Real Interest Rate Differentials versus USDJPY

Source: Bloomberg, WisdomTree as of 29 December 2023. Historical performance is not an indication of future performance and any investments may go down in value.

For Financial Professionals Only

Past performance is not indicative of future results.

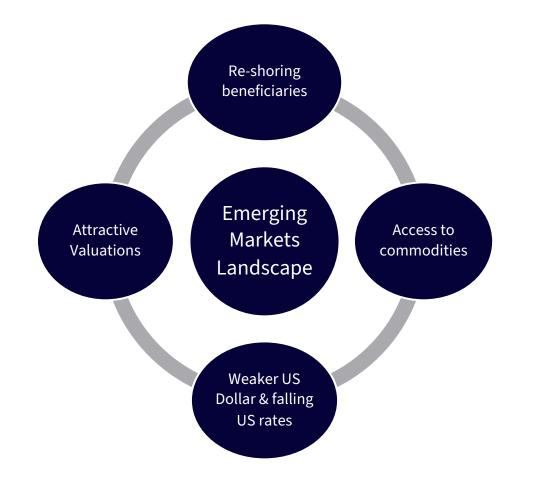


2. Emerging markets have reached peak pessimism



Beneficiaries from near-shoring

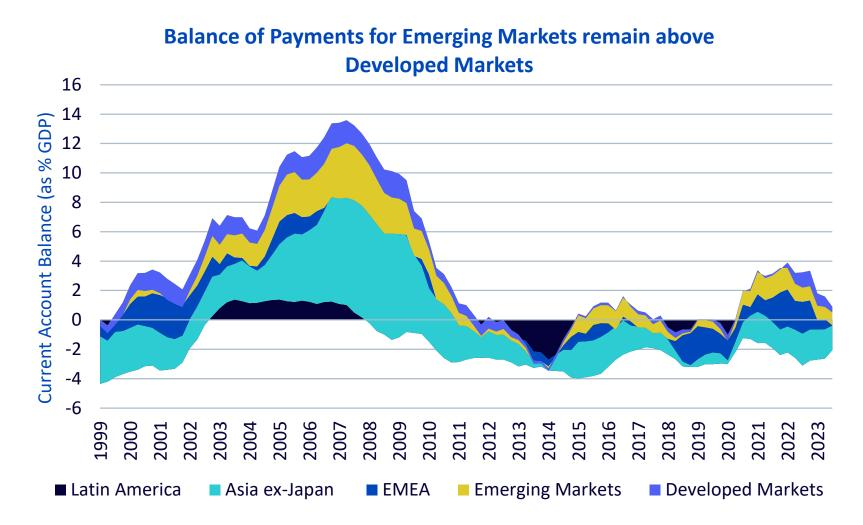




Source: WisdomTree as of 21 January 2024

Strong fiscal position and inflation control





Source: Bloomberg, WisdomTree as of 29 December 2023. EMEA = Europe, Middle East and Africa. Emerging markets is Bloomberg's Emerging Economies Current Account Balance Index. Developed Markets is Bloomberg's Developed Economies (OECD) Current Account Balance Index. Historical performance is not an indication of future performance and any investments may go down in value.

For Financial Professionals Only

Past performance is not indicative of future results.

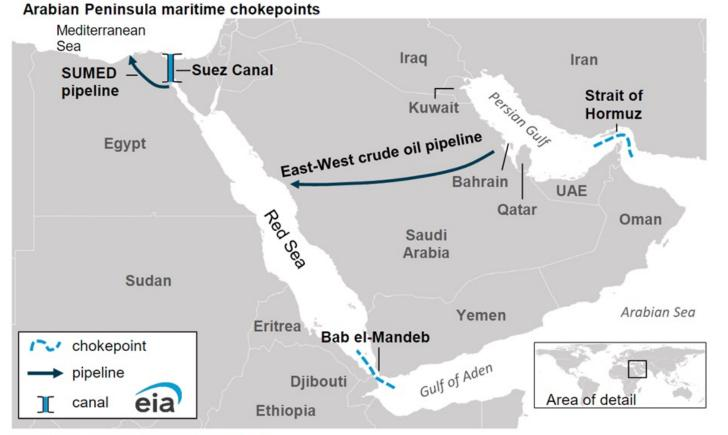


3. Geopolitical risks



An estimated 12% of global trade passes through the Red Sea every year





Data source: U.S. Energy Information Administration

Source: US Energy Information Administration



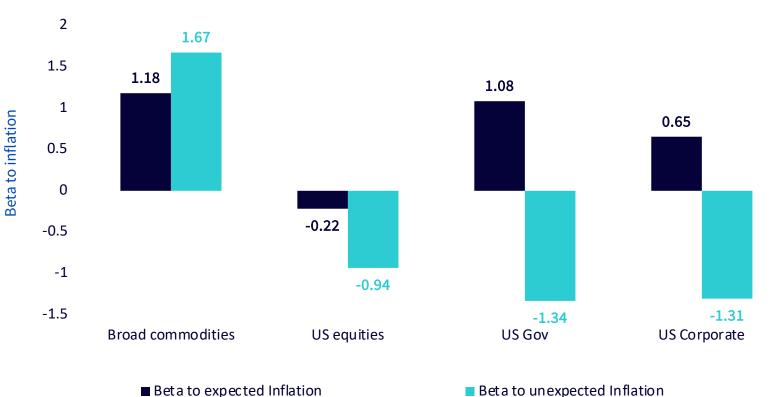
	2018	2019	2020	2021	2022	H1 2023
Oil flow through Strait of Hormuz		19.9	18.3	18.8	20.8	20.5
Oil flows through Suez Canal and SUMED pipeline	6.4	6.2	5.3	5.1	7.2	9.2
Oil flows through Bab el-Mandeb Strait		5.9	5	4.9	7.1	8.8
World maritime oil trade	77.4	77.1	71.9	73.2	75.2	76.3
LNG flow through Strait of Hormuz	10.3	10.6	10.4	10.6	10.9	10.8
LNG flow through Suez Canal	3.3	4.1	3.7	4.5	4.5	4.1
LNG flow through Bab el-Mandeb Strait	3.1	3.9	3.7	4.5	4.5	4.1

Source: EIA analysis based on Vortexa tanker tracking, December 2023. LNG=liquefied natural gas. Oil flows measured in millions of barrels per day and LNG measured in billion cubic feet per day. World maritime oil trade excludes intra-country volumes except those volumes that transit the Strait of Hormuz. Historical performance is not an indication of future performance and any investments may go down in value.

For Financial Professionals Only

How to hedge against unexpected inflation?





Beta to Inflation

Source: WisdomTree, Bloomberg, S&P. From January 1960 to June 2023 (Broad commodities and US equities), Jan 1973 to June 2023 (US Gov and US Corporate). Calculations are based on monthly returns in USD. We define expected inflation as the T-Bill rate (which should be equal to inflation over the long-term) and unexpected inflation as the actual inflation rate less the T-Bill rate. **Historical performance is not an indication of future performance and any investments may go down in value**.

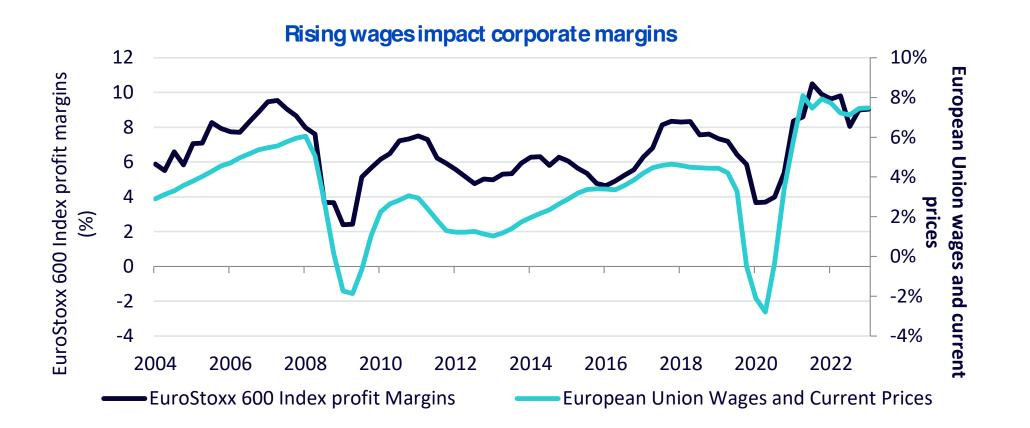


4. Quality growth for Europe



For Financial Professionals Only





Any stock, options or futures symbols displayed are for illustrative purposes only and are not intended to portray recommendations, or an invitation or inducement to trade a particular financial instrument or to engage in an investment activity. Past performance is not indicative of future results.

Source: Bloomberg, WisdomTree as of 30 September 2023. Historical performance is not an indication of future performance and any investments may go down in value.



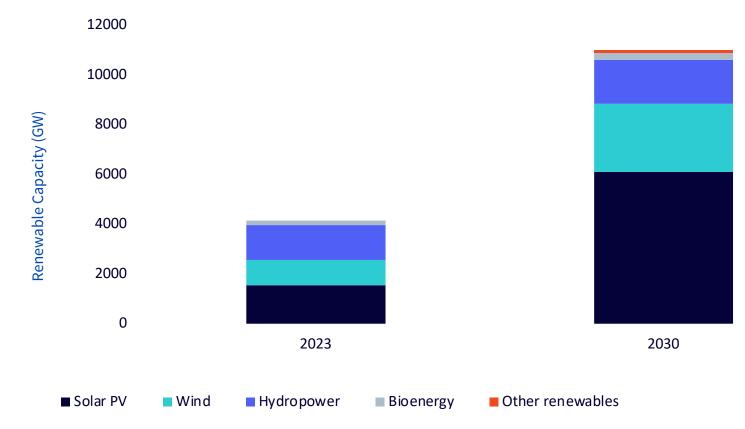
5. Energy transition



Policy support has provided additional firepower to the energy transition





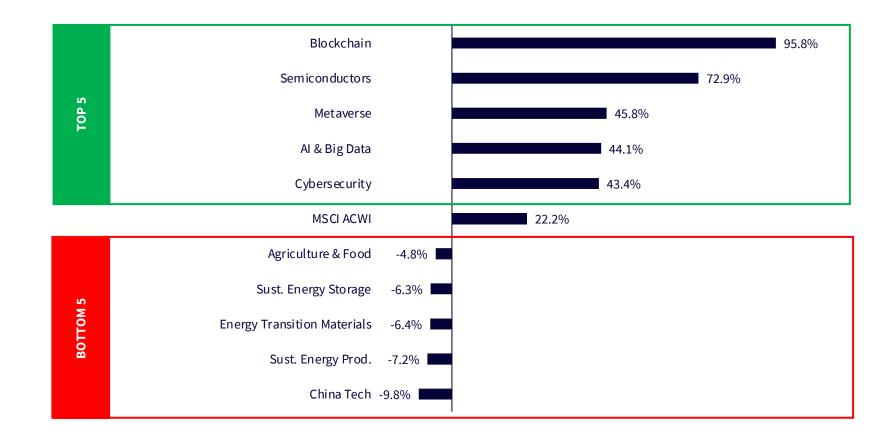


Source: WisdomTree, International Energy Agency Renewables 2023, January 2024. 2030 forecasts refer to a Net Zero Scenario, which are higher than its base case forecasts. Forecasts are not an indicator of future performance and any investments are subject to risks and uncertainties.

For Financial Professionals Only Past performance is not indicative of future results.

Top 5 and bottom 5 themes by performance in 2023






Source: WisdomTree, Morningstar, Bloomberg. All data as of 31/12/2023 and based on WisdomTree's internal classification of thematic funds. Performance is based on monthly returns from Bloomberg and Morningstar More information on the WisdomTree Thematic classification can be found in the Appendix. Historical performance is not an indication of future performance, and any investments may go down in value.



6. Artificial Intelligence will fuel other megatrends





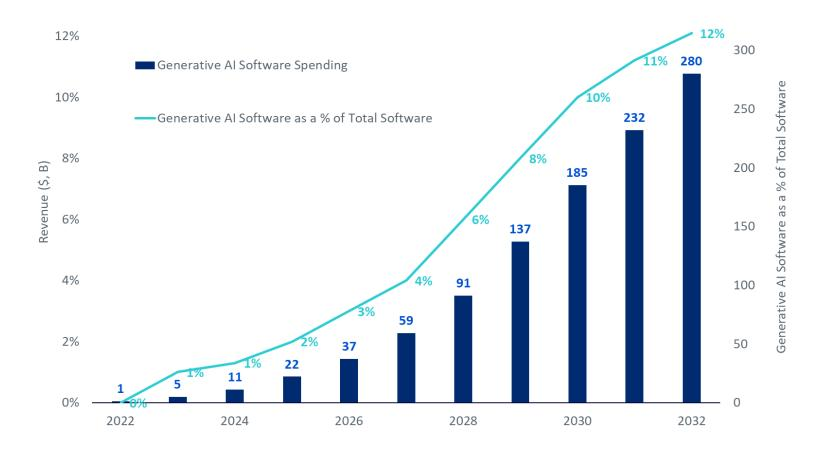


If I had asked people what they wanted, they would have said faster horses.





Generative AI alongside the ongoing transition to cloud can fuel years of growth for software companies



Source: Bloomberg Intelligence, IDC. Forecasts are not an indicator of future performance and any investments are subject to risks and uncertainties.





Rising demand for generative AI products could add about \$280 billion of new software revenue by 2032

66 Bloomberg Intelligence June 2023

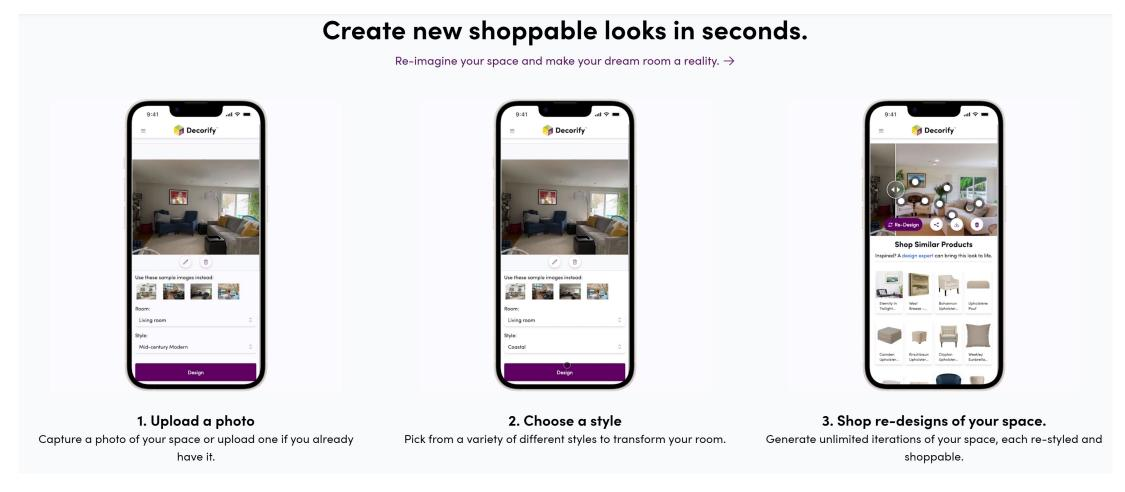
For Financial Professionals Only

Past performance is not indicative of future results.

Wayfair's 'Decorify' Application of Generative AI



Any stock, options or futures symbols displayed are for illustrative purposes only and are not intended to portray recommendations, or an invitation or inducement to trade a particular financial instrument or to engage in an investment activity.

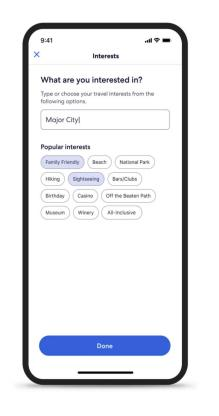


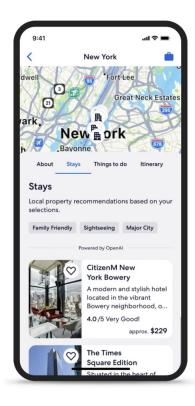
Source: https://www.wayfairnext.com/decorify

Expedia is trying to predict where you will want to go...or what you may want to do



Any stock, options or futures symbols displayed are for illustrative purposes only and are not intended to portray recommendations, or an invitation or inducement to trade a particular financial instrument or to engage in an investment activity.





By tapping or entering the relevant keywords, our system can communicate with ChatGPT who will curate everything you need to know for each destination. Each request will be compared against our internal data and match recommendations to Expedia-based properties and activities.

Source: https://www.expedia.com/eglabs/project-explorer

AI Native companies will accelerate path to \$1 billion by 50%





Any stock, options or futures symbols displayed are for illustrative purposes only and are not intended to portray recommendations, or an invitation or inducement to trade a particular financial instrument or to engage in an investment activity. Past performance is not indicative of future results.

Source: Bessemer Venture Partners, "State of the Cloud 2023" published 10th April 2023. Forecasts are not an indicator of future performance and any investments are subject to risks and uncertainties.





By 2030, we expect \$74.5 billion (€68.5 billion) will have been invested in AI by automotive companies, the question now is, what do we do with that money, and how do we commercialise it?

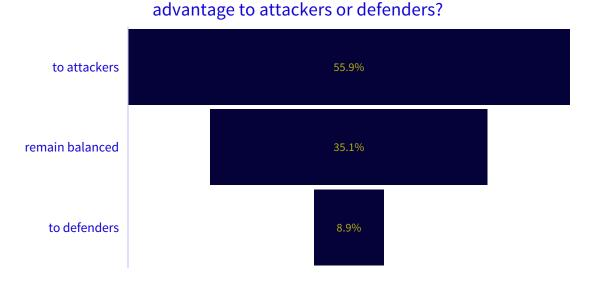


Constantin Gall, managing partner at EY




Emerging technologies will exacerbate long-standing challenges related to cyber resilience





In the next two years, will generative AI provide overall cyber

What are you most concerned about in regards to generative AI's impact on cyber?

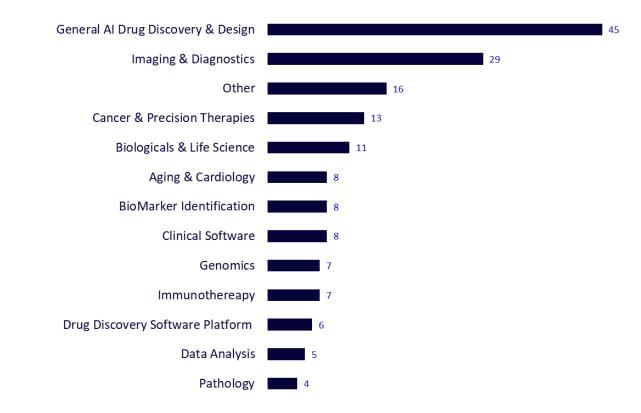


Source: World Economic Forum Global Cybersecurity Outlook 2024. Based on a survey of 120 executives at the World Economic Forum's annual meeting on cybersecurity.

The strong relationship between AI and biotechnology



AI-Focused Biotech Companies by Segment



Source: WisdomTree, BioPharmGuy Company Database as of January 2024, https://biopharmguy.com/



WisdomTree.eu +44 (0) 207 448 4330

Thank you.



Important information



- + Marketing communications issued in the European Economic Area ("EEA"): This document has been issued and approved by WisdomTree Ireland Limited, which is authorised and regulated by the Central Bank of Ireland.
- Marketing communications issued in jurisdictions outside of the EEA: This document has been issued and approved by WisdomTree UK Limited, which is authorised and regulated by the United Kingdom Financial Conduct Authority. WisdomTree Ireland Limited and WisdomTree UK Limited are each referred to as "WisdomTree" (as applicable). Our Conflicts of Interest Policy and Inventory are available on request.
- + For professional clients only. The information contained in this document is for your general information only and is neither an offer for sale nor a solicitation of an offer to buy securities or shares. This document should not be used as the basis for any investment decision. Investments may go up or down in value and you may lose some or all of the amount invested. Past performance is not necessarily a guide to future performance. Any decision to invest should be based on the information contained in the appropriate prospectus and after seeking independent investment, tax and legal advice.
- + The application of regulations and tax laws can often lead to a number of different interpretations. Any views or opinions expressed in this communication represent the

views of WisdomTree and should not be construed as regulatory, tax or legal advice. WisdomTree makes no warranty or representation as to the accuracy of any of the views or opinions expressed in this communication. Any decision to invest should be based on the information contained in the appropriate prospectus and after seeking independent investment, tax and legal advice.

- This document is not, and under no circumstances is to be construed as, an advertisement or any other step in furtherance of a public offering of shares or securities in the United States or any province or territory thereof. Neither this document nor any copy hereof should be taken, transmitted or distributed (directly or indirectly) into the United States.
- Although WisdomTree endeavours to ensure the accuracy of the content in this document, WisdomTree does not warrant or guarantee its accuracy or correctness. Where
 WisdomTree has expressed its own opinions related to product or market activity, these
 views may change. Neither WisdomTree, nor any affiliate, nor any of their respective
 officers, directors, partners, or employees accepts any liability whatsoever for any direct or
 consequential loss arising from any use of this document or its contents.